
# **Symmetry**

Draw one line of symmetry for each shape.

١.







2.

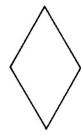


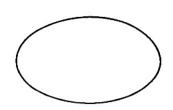


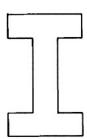


Draw two lines of symmetry for each shape.

3.



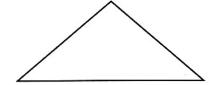




### **Visual Thinking**

4. Ring the shape if it could be folded to make a line of symmetry.







# © Harcourt Achieve Inc. All rights reserved.

# **Symmetry**

## **Answer Key**

- 1.-3. Check work.
- 4. Ring middle and last shapes.