
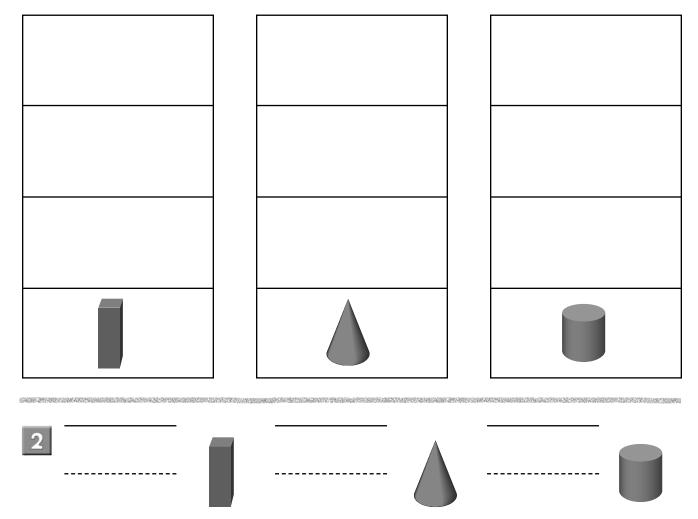
## Problem Solving: Make a Graph






#### How Many Shapes?



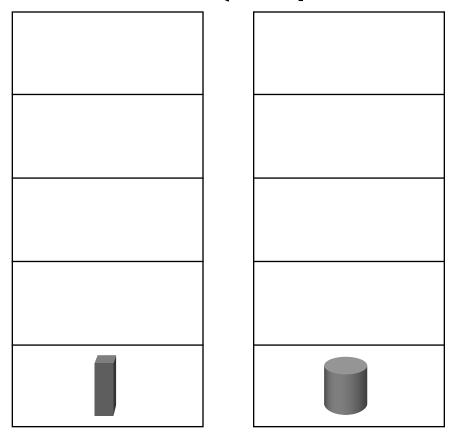
**Directions:** I Color one box in the graph for each item that is like the solid shape.

2 Count the colored boxes and write the numbers. Compare the numbers of shapes.

# Problem Solving: Make a Graph



#### How Many Shapes?



2		


**Directions:** I Color one box in the graph for each item that is like the solid shape.

2 Count the colored boxes and write the numbers. Compare the numbers of shapes.

Name \_\_\_\_\_

Enrichment 6.6

### Problem Solving: Make a Graph



**Directions:** I Color one box in the graph for each item that is like the solid shape.

2 Count the colored boxes and write the numbers. Compare the numbers of shapes.